si-en-na: an earthy pigment that when in its natural state is yellowbrown (raw) and when heated becomes reddish-brown (burnt).

The Sienna is one home where you'll always feel welcome. This exceptionally designed home combines designated living and meals areas to promote family values whilst at the same time caters to the individuality of its members.

PERFECT FOR

Large block



Knock-Down, Rebuild



Big families



Entertainers





Growing families

Home theatre opt Home theatre option



Home office option



Scullery included



Thuman Strain



Facades











Other compatible facades

Allure – 30 and 31 only
Ascot – 30 only
Ashton – 30 and 31 only
Aspen – 22, 25, 26, 29 and 30 only
Avoca
Banksia
Breeze – 22, 25, 26, 29 and 30 only
Centro – 30 only
Chateaux – 25, 29, 30 and 31 only
Coastal
Como – 30 only

Crest
Delta – 30 only
Deluxe – 30 only ★
Elite
Executive
Flair – 30 only
Grande – 30 only
Hamptons – 30 only
Harmony
Havana – 29 only ★
Hillsdale

Imperial – 29 only ★
Majestic – 22, 25, 26 and 29 only
Merlot – 29 only ★
Metro – 30 and 31 only ★
Monash – 31 only
Mondo – 30 and 31 only
Newport – 29 only ★
Novare – 30 and 31 only
Nuvo – 29, 30 and 31 only
Action 10 only
Pavilion

Regal – 29, 30 and 31 only ★
Riviera
Royale – 30 only ★
Saville – 30 only ★
Savoy
Serenity
Soho – 30 only
Sovereign – 22, 25 and 29 only

Sovereign – 22, 25 and 29 only Statesman – 22, 25, 29, 30 and 31 only Tempo – 30 only Vibe – 29 only ★
Vienna 29 only ★
Visage – 29 only ★
Vogue – 29, 30 and 31 only ★
Windsor – 31 only



-4

















Garage 33.40 m²



Alfresco 12.50 m²



Porch 2.37 m²



Overall width 13.07 m



Overall length 21.47 m

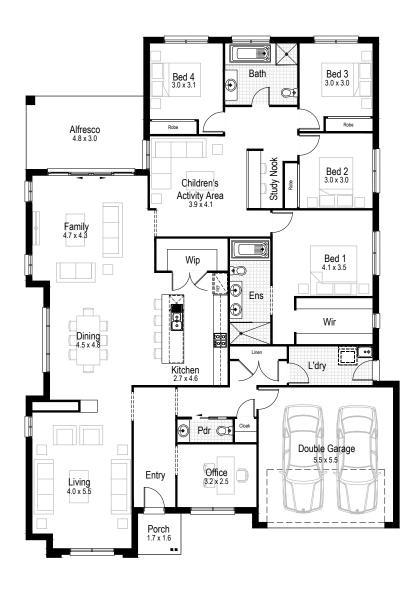


Total area 257.87 m²

!= 4













Garage 33.41 m²



Alfresco 14.39 m²



Porch 2.97 m²



Overall width 15.23 m



Overall length 21.23 m



Total area 283.24 m²









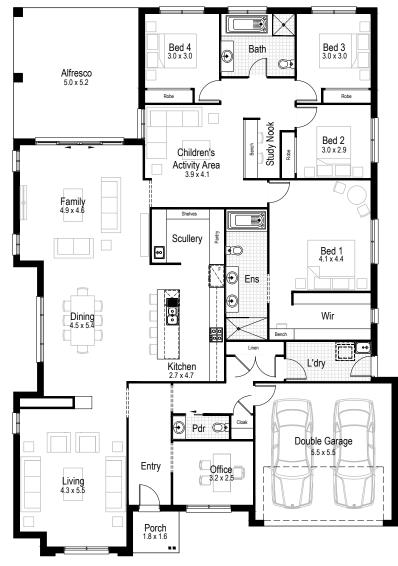


Display Home

of the Year



HIA NSW Region Display Home \$400,001 - \$500,000









Garage 33.41 m²



Alfresco 26.61 m²



Porch 3.14 m²



Overall width 15.47 m



Overall length 22.07 m



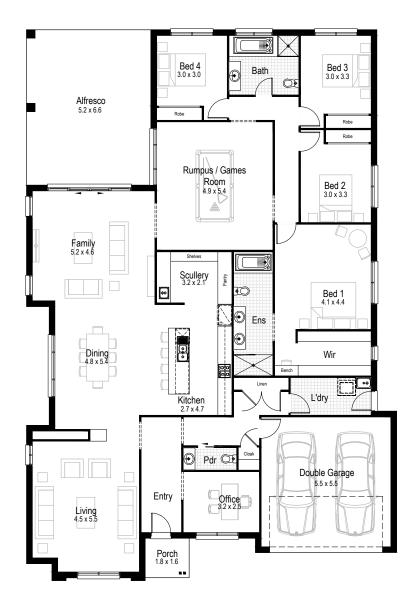
Total area 310.51 m²



!= 4

















Garage 33.41 m²



Alfresco 34.85 m²



Porch 3.14 m²



Overall width 15.71 m



Overall length 23.39 m



Total area 335.41 m²



SELECT AN INCLUSIONS PACKAGE TO SUIT YOUR STYLE AND BUDGET





When our team created our range of inclusions packages, we decided to select items that you will need at every stage of your life. That's why our standard inclusions packages include:



Air Conditioning



Automatic Garage Door



Tiled Outdoor Alfresco



Site Costs for Standard Lot*



Carpet and Tiles Throughout



Quality Stainless Steel Appliances



Built-in Robes with Mirrored Sliding Doors



PLUS SO MUCH MORE



H O M F S

Pick up a brochure or visit hudsonhomes.com.au



hudsonhomes.com.au

1300 246 700









